
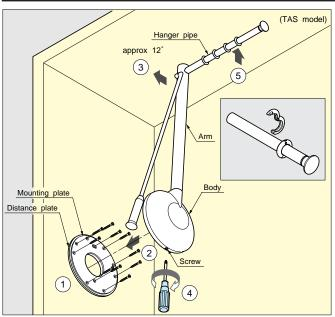


# TALLMAN CLOSET ROD LIFT MECHANISM New Shock Absorbing Mechanism: Designed to soften sudden "pop-ups." It controls the speed of the handle, even when you release halfway And it absorbs the shock when the rod is pulled all the way down. Easy to use: Lets you return the rod to its normal position with no extra force. • Simple to install: Install mounting plate on the wall, fasten rod unit to the mounting plate with one hidden. Choose your size: We offer single, double or a T-type to accommodate your space requirements. ONE PUSH TO LIFT UP







### **Easy Installation:**

- ① Secure the mounting plate in the selected area with screws.
- 2 Push the body into the fastening holes located on the mounting plate.
- 3 Rotate the body until the arm is perpendicular (approximately 12°)
- ④ Simply secure the body to the mounting plate with one screw.
- ⑤ Fix 4 pieces of slip-stopper rings on the hanger pipe for TAS/TAT.



# Improved Pipe Fixture for TAS Flexible Pull Down Rod



Insert the pipe end into arm hole and tighten the pipe fixture by turning clockwise as shown.





Allows the TALLMAN to be pulled down from various angles for easy access to your clothing.



# TAS PAT.P (SINGLE TYPE)

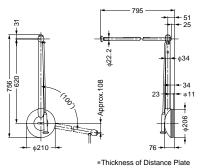


# **TAW** (DOUBLE TYPE)



# TAT (T-TYPE)

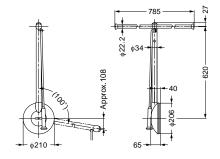




This single-type model is designed for

installation on a side wall of a cabinet or

- 2. Both right-hand and left-hand models are available.
- \*Thickness of Distance Plate
  - 1. The double-type model is designed for installation on side walls of a cabinet or
  - 2. Adjusting the length of the rod is easily done in just one step.



- The T-type model is designed for front facing installation with the use of a bracket which is sold separately (TAB).
- 2. Create space more efficiently by separating short and long clothes.

Load capacity: Up to 8 kg or 17.6 lbs (evenly distributed).

Packaging: 1 set per box (about 5 kg or 11 lbs).

Load capacity: Up to 15 kg or 33 lbs (evenly distributed).

closet, using it in full width.

Packaging: 1 set per box (about 9 kg or 19.8 lbs).

Load capacity: Up to 8 kg or 17.6 lbs (evenly distributed).

Packaging: 1 set per box (about 5 kg or 11 lbs).

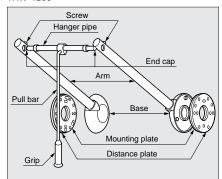
<b>Product Specification</b>	Grey (G)	Umber (U)
Right-Hand	TAS-800R/G	TAS-800R/U
Left-Hand	TAS-800L/G	TAS-800L/U

Left-Hand	TAS-800L/G	TΑ
TAC 0001		
TAS-800L		

Screw End cap  Top cap  Hanger pipe Arm  Base  Mounting plate  Distance plate	

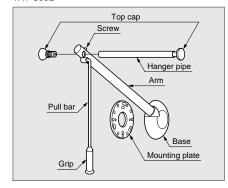
Product Specification			
Grey (G) Umber (U)			
TAW-1200/G	TAW-1200/U		

TAW-1200



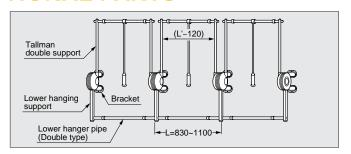
<b>Product Specification</b>	Grey (G)	Umber (U)
Right-Hand	TAT-800R/G	TAT-800R/U
Left-Hand	TAT-800L/G	TAT-800L/U

TAT-800L





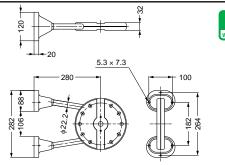
# **TALLMAN OPTIONAL PARTS**



# TAB BRACKET

Material: Steel Plastic



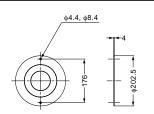


Item No.	Color	Weight (kg)	Box (set)
TAB/G	Grey	1.5	1
TAB/U	Umber	1.5	1

#### TAC COVER FOR TAB BRACKET

Material: Steel





750~1130



Item No.	Color	Weight (kg)	Box (pcs)
TAC/G	Grey	0.21	1
TAC/U	Umber	0.21	1

#### TAH LOWER HANGING SUPPORT WITH ROD

Material: Stainless Steel Pipe



Item No.	Color	Weight (kg)	Box (pcs)
TAH-1200W/G	Grey	0.85	1
TAH-1200W/U	Umber	0.85	1

# TAL LOWER HANGING SUPPORT

Material: Steel

Item No.	Color	Maight (kg)	Day (nas)
item No.	Color	Weight (kg)	Box (pcs)
TAL/G	Grey	0.42	1
TAL/U	Umber	0.42	1



